ARCOL

Due to a Non-Inductive design these elements are ideally suited for high frequency and pulse load applications. the FPA250 is available connected as 2 terminals or 4 terminals, in parallel or series.

- Non Inductive Performance for HF Applications
- Power Applications 100W to 600W
- Very Good Power/Volume Ratio •
- RoHS Compliant



Characteristics

Power rating: Resistance range: Tolerance (Code):

Temperature coefficient: Max working voltage: Working temperture range: Dielectric strength: Insulation resistance: Creepage distance: Air gap distance:

250W (heatsink at 100°C) From 1R to 2M ohm E6 Series Standard J (±5%) and K (±10%) Also available F (±1%) on request 100ppm/°C 5000Vac -55°C to +155°C 7000Vac ≥ 10Gohm at 500V 40mm 14mm

Partial discharge:
Self inductance:
Parallel capacitance:
Capacitance/Mass:
Overload:
Thermal resistance:
Heatsink flatness:
Heatsink surface finish:
Thermal grease:
Max torque for contacts:
Max torque for mounting:

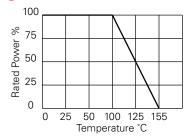
≤10pC / 5000Vac 40nH 40pF ≤120pF 4Pn x 10 sec 0.15°C/W 0.05mm max 6.3 µm max Required 2Nm (static) 1.8Nm (static)

Ordering Procedure

Standard (Version 1) Resistor Specify Series, Watts, Ohmic Value, Tolerance Code, e.g.: FPA250 10R J

Versions 2, 3, 4 or 5 Specify Series, Watts, Ohmic Value or Values, Tolerance Code and then Version Number, e.g.: FPA250 10R 10R J version 4. Refer to versions available on page 2.

Derating Curve





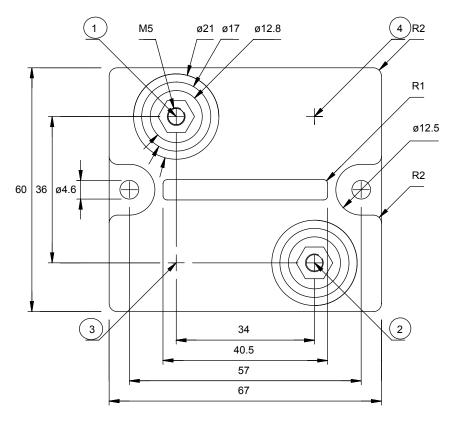
RŏHS

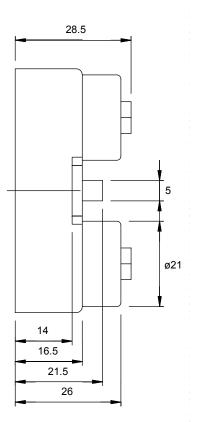
Ε



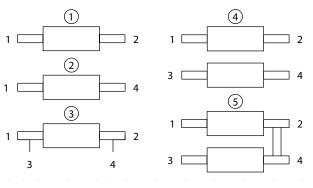
ARCOL

Dimensions (mm)





Versions Available



widap

Е

